

color guide

**PIGMENT** 

Create unique patterns and sleek finishes with our vibrant collection of pearlescent PIGMENT. When PIGMENT is mixed into resinous floor coatings, it provides a surface that is both functional and modern.

Choose a single color or multiple colors to produce unique marble-like effects and artistic flooring patterns. The large range of available colors offers limitless creative possibilities.




# **PIGMENT** pairings




















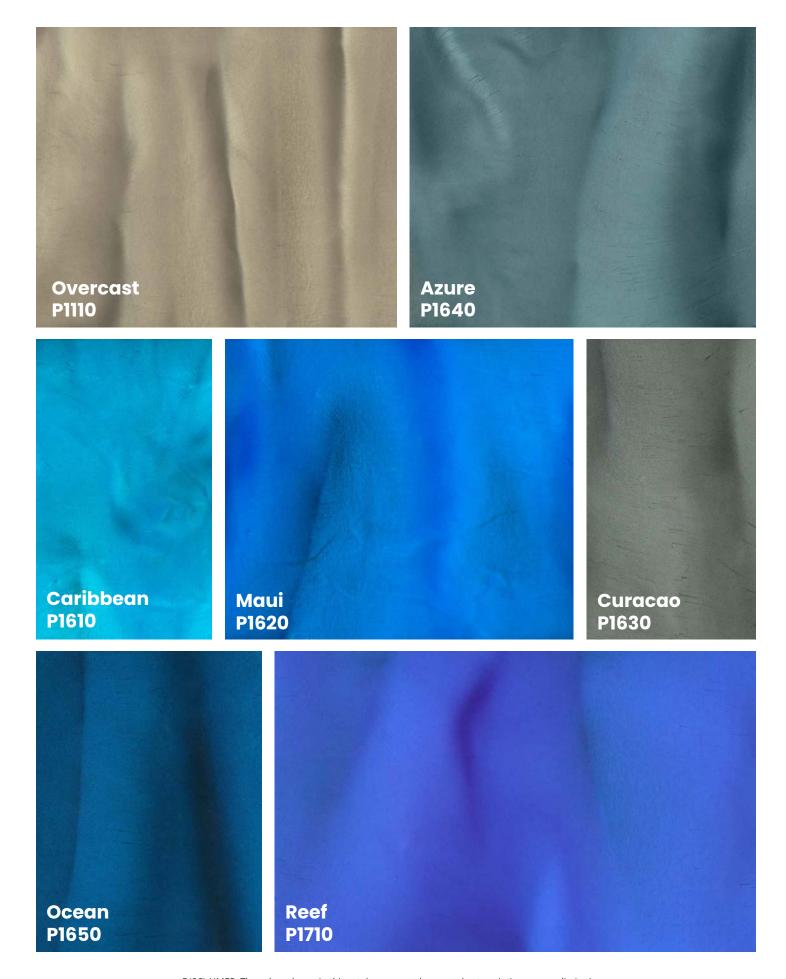



# cool

bring cool and tranquil colors into your space











## warm

energize and warm up your environment









DISCLAIMER: The colors shown in this catalog may not be exact due to printing process limitations. For absolute color fidelity, colors should always be chosen from physical samples.

All colors are shown on a black basecoat unless otherwise stated.














This color-less pearlescent additive enhances the metallic look of pigment floors.

Add a small amount for a slight sparkle or a larger amount for a high-impact glitter effect.





DISCLAIMER: The colors shown in this catalog may not be exact due to printing process limitations. For absolute color fidelity, colors should always be chosen from physical samples.

All colors are shown on a black basecoat unless otherwise stated.

# product information

#### sleek & vibrant

PIGMENT is designed to be mixed into high-performance coatings to create unique and vibrant color patterns. The smooth finish of PIGMENT floors provides both seamless protection and a decorative statement.

#### hygienic and seamless protection

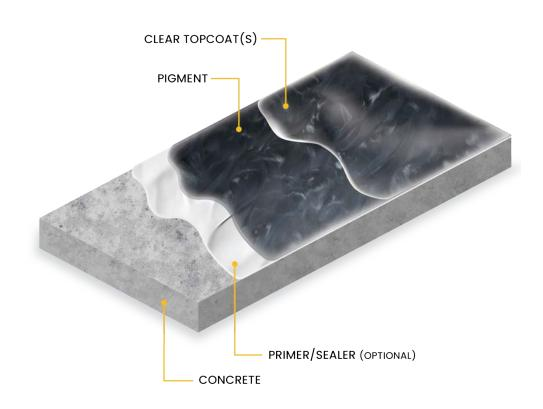
Resinous and high-performance flooring systems create seamless surfaces that are extremely durable and easy to maintain. The non-porous surface makes spills easy to clean and provides superior protection against the growth of mold and bacteria compared to tile and grout options

#### design options

The design possibilities of PIGMENT floors are endless. Use multiple PIGMENT colors to create unique effects and color patterns, or, use one color for a more subtle appearance.

Choosing the right basecoat can also affect the look of PIGMENT floors. Choose a lighter basecoat for brighter, more vibrant colors—or a darker basecoat for deeper, more intense colors.





### **PIGMENT**

floor system illustration

For best results, a clear topcoat is recommended to fully seal the PIGMENT and provide a durable wearing surface

## benefits of PIGMENT flooring systems

DURABLE

Resinous flooring systems provide superior chemical and abrasion resistance over pre-engineered floors.

**DECORATIVE** 

PIGMENT enhances high-performance flooring and has limitless opportunities for creative color combinations and artistic patterns.

**ECONOMICAL** 

PIGMENT resinous flooring systems provide a cost effective alternative to pre-engineered floors.

SEAMLESS

Resinous flooring creates a seamless, flowing surface that won't collect dirt, moisture, or germs.

HYGIENIC

Resinous flooring systems are wax free and easy to upkeep and clean with just soap and water.

FLEXIBLE

Resinous flooring systems provide a flexible surface that deadens the noise of foot traffic and carts.

RENEWABLE

After years of use, efficiently revitalize your resinous floor by sanding the surface and applying a new topcoat.

